## SURFACE MOUNT SILICON TRIPLE ISOLATED SCHOTTKY DIODE



www.centralsemi.com

# **DESCRIPTION:**

The CENTRAL SEMICONDUCTOR CMKSH-3T contains three (3) isolated silicon Schottky diodes, epoxy molded in an SOT-363 surface mount package. This device has been designed for switching applications requiring a low forward voltage drop.

MARKING CODE: KHT



SOT-363 CASE

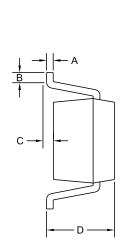
MAXIMUM RATINGS: (T <sub>A</sub> =25°C)	SYMBOL		UNITS
Peak Repetitive Reverse Voltage	$V_{RRM}$	30	V
Continuous Forward Current	ΙF	100	mA
Peak Repetitive Forward Current	I <sub>FRM</sub>	350	mA
Peak Forward Surge Current, tp=10ms	I <sub>FSM</sub>	750	mA
Power Dissipation	$P_{D}$	350	mW
Operating and Storage Junction Temperature	T <sub>J</sub> , T <sub>stg</sub>	-65 to +150	°C
Thermal Resistance	$\Theta_{JA}$	357	°C/W

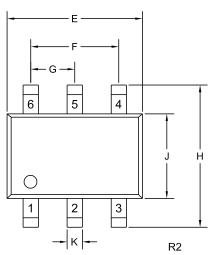
ELECTRICAL CHARACTERISTICS PER DIODE: (T <sub>A</sub> =25°C unless otherwise noted)								
SYMBOL	TEST CONDITIONS	MIN	TYP	MAX	UNITS			
$I_{R}$	V <sub>R</sub> =25V		90	500	nA			
$I_{R}$	V <sub>R</sub> =25V, T <sub>A</sub> =100°C		25	100	μΑ			
$BV_R$	I <sub>R</sub> =100μA	30			V			
VF	I <sub>F</sub> =2.0mA		0.29	0.33	V			
$V_{F}$	I <sub>F</sub> =15mA		0.37	0.45	V			
$V_{F}$	I <sub>F</sub> =100mA		0.51	1.00	V			
CJ	V <sub>R</sub> =1.0V, f=1.0MHz		7.0		pF			
t <sub>rr</sub>	$I_F = I_R = 10$ mA, $I_{rr} = 1.0$ mA, $R_L = 100$ Ω			5.0	ns			

## SURFACE MOUNT SILICON TRIPLE ISOLATED **SCHOTTKY DIODE**

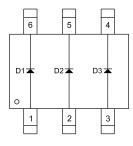


## **SOT-363 CASE - MECHANICAL OUTLINE**





# PIN CONFIGURATION



DIMENSIONS							
	INCHES		MILLIMETERS				
SYMBOL	MIN	MAX	MIN	MAX			
Α	0.004	0.010	0.10	0.25			
В	0.005	-	0.12	-			
С	0.000	0.004	0.00	0.10			
D	0.031	0.043	0.80	1.10			
E	0.071	0.087	1.80	2.20			
F	0.051		1.30				
G	0.026		0.65				
Н	0.075	0.091	1.90	2.30			
J	0.043	0.055	1.10	1.40			
К	0.006	0,012	0.15	0.30			

SOT-363 (REV: R2)

# **LEAD CODE:** 1) Anode D1

- 2) Anode D2
- 3) Anode D3 4) Cathode D3
- 5) Cathode D2
- 6) Cathode D1

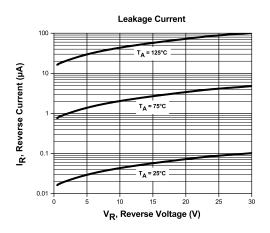
MARKING CODE: KHT

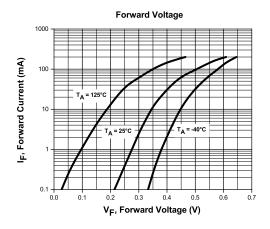
R5 (11-February 2016)

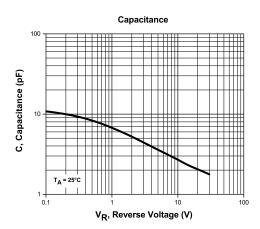
## SURFACE MOUNT SILICON TRIPLE ISOLATED SCHOTTKY DIODE

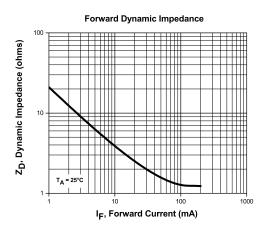


## TYPICAL ELECTRICAL CHARACTERISTICS





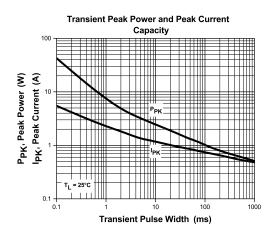


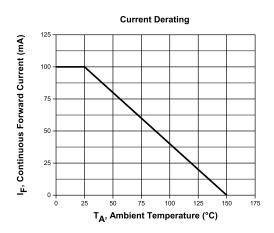


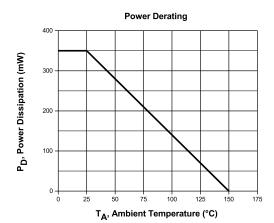




## TYPICAL ELECTRICAL CHARACTERISTICS







## **OUTSTANDING SUPPORT AND SUPERIOR SERVICES**



#### PRODUCT SUPPORT

Central's operations team provides the highest level of support to insure product is delivered on-time.

- Supply management (Customer portals)
- · Inventory bonding
- · Consolidated shipping options

- · Custom bar coding for shipments
- · Custom product packing

#### **DESIGNER SUPPORT/SERVICES**

Central's applications engineering team is ready to discuss your design challenges. Just ask.

- Free quick ship samples (2<sup>nd</sup> day air)
- Online technical data and parametric search
- SPICE models
- · Custom electrical curves
- Environmental regulation compliance
- · Customer specific screening
- · Up-screening capabilities

- · Special wafer diffusions
- · PbSn plating options
- Package details
- · Application notes
- · Application and design sample kits
- · Custom product and package development

#### **CONTACT US**

#### Corporate Headquarters & Customer Support Team

Central Semiconductor Corp. 145 Adams Avenue Hauppauge, NY 11788 USA

Main Tel: (631) 435-1110 Main Fax: (631) 435-1824

Support Team Fax: (631) 435-3388

www.centralsemi.com

Worldwide Field Representatives:

www.centralsemi.com/wwreps

**Worldwide Distributors:** 

www.centralsemi.com/wwdistributors

For the latest version of Central Semiconductor's LIMITATIONS AND DAMAGES DISCLAIMER, which is part of Central's Standard Terms and Conditions of sale, visit: www.centralsemi.com/terms

(000)www.centralsemi.com